

APPLICATION

Generation of a high pulse frequency for electronic processing (e.g. signal converters) as well as remote transmission of analogue flow rate valute to display instruments or recorders, pipe leakage monitoring, control of pumps and values, dosing and measuring heat amounts.

FEATURES

- ▶ Sensor easily replaced without affecting the water meter calibration
- ▶ Two pulses of different values can be tapped off simultaneously
- ▶ Integrated contact protection available on special request



FUNCTION

The sensor acts together with the magnet fitted as standard in the counter of the water meter to provide a pulse frequency proportional to the flow. A reed switch is used as sensor and the initiator is an impeller fitted with a magnet, which creates one switching pulse per revolution.

TECHNICAL DATA


		REED SWITCH 570
Version		Reed switch (make) cast in plug
Contact rating		24 V ~, 0.2 A* (without protective resistor)
Cable type		2 x 0.25 mm ²
Cable length	m	2
Cable length (without EMC test)	m	Max. 10
Operating temperature	°C	-25 +90
Storage temperature	°C	-40 +90
Protection class		IP 68

^{*} The pulse transmitter is also available with a protective resistor of 100 Ω , ¼ W.

USABILITY

		REED SWITCH 570
For bulk water meter		WESAN WP 222, WESAN WS 233, WESAN WB 234, 209, 210, 216, 221, 223, 224, 226, 227, 228, 229
Pulse value DN 50 - 125	m³/ pulse	0.1 / 1
Pulse value DN 150 - 300	m³/ pulse	1 / 10
Pulse value DN 400 - 500	m³/ pulse	10 / 100
For multi-jet meter		CORONA MC 118, CORONA DPO 420-425
Pulse value Q _n 1.5 - 15	m³/ pulse	0.1 / 1

DIMENSIONS



			REED SWITCH 570
Length	L	mm	11
Height	Н	mm	25
Width	В	mm	9.5

NOTE

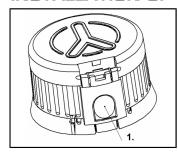
- The transmitter must be installed in a certain position. Correct installation = cable downwards!
- Reed switches are not separate electronic devices and therefore do not require CE marking
- Overvoltage protectors are recommended if long connecting cables are used

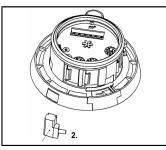


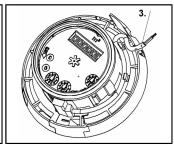
ORDER REFERENCES

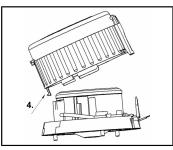
Туре	Standard 30 °C	30 °C	30 °C
Usable for	•	WESAN WP 222, WESAN WS 9 233, WESAN WB 234, 209-229	CORONA MC 118, CORONA DPO 420-425
Counter version	MFD or XK	MFD or XK	Standard
Remark	2 m cable	10 m cable	2 m cable, PG7 connection
Article number	630 061	630 064	570 000 20

INSTALLATION OF TRANSMITTER FOR MFD COUNTER









- Remove protective cover by pressing in the catch (1.).
- Press transmitter (2.) into the desired position on the counter (the pulse sequences can be read off the dial). This is done by pressing the transmitter against the spring and engaging it in position by pressing against the counter.

 • Press the transmitter cable between the cams on the cover ring and the counter wall for strain relief purposes.
- Then bring out the cable through the U-shaped cut-out (3.).
- Snap the protective cover into the cover ring with the catch (4.) first.